

Ankura is pleased to present the findings of our analysis of the allocation of the purchase price for transactions involving software and IT services companies during 2023 by U.S.-based acquirers. Key takeaways are as follows:

TRANSACTIONS ANALYZED

AVERAGE PURCHASE PRICE ALLOCATED TO GOODWILL WAS

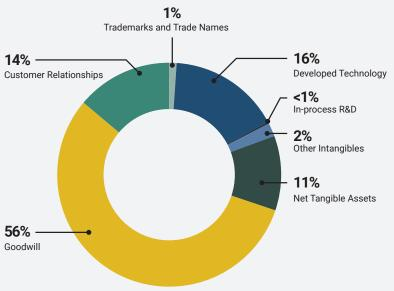
DEVELOPED TECHNOLOGY INTANGIBLES HAD HIGHER ALLOCATION PERCENTAGES THAN **CUSTOMER RELATIONSHIPS HAD**

DEVELOPED TECHNOLOGY HAD A SHORTER LIFE THAN CUSTOMER RELATIONSHIP INTANGIBLES

54 56% 16% vs 14% 6 vs 10 8

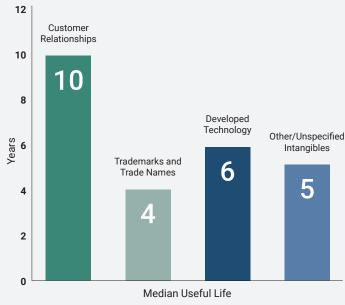
Total Industry Purchase Price Allocations:

Proportion of Total Purchase Price



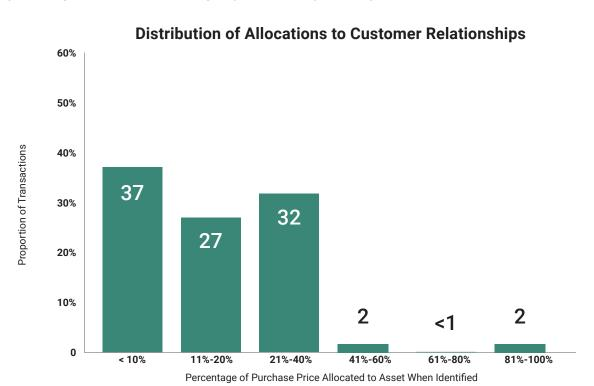
Range of Useful Life of Intangible Assets:

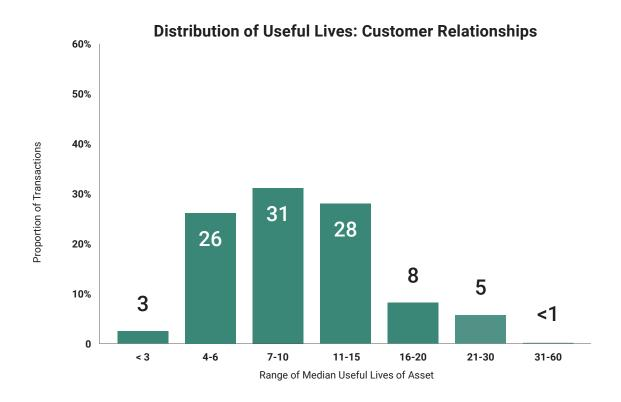
Median Useful Lives of Intangible Assets





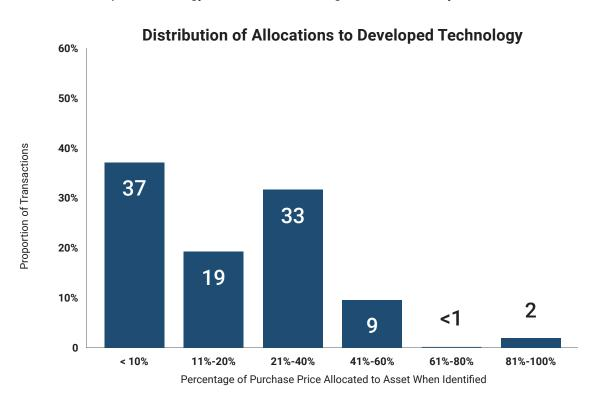
As noted below, over one third of 2023 transactions allocated less than 10% of the purchase price to Customer Relationships, while half of 2023 transactions allocated between 11% and 40% of the purchase price to Customer Relationships. It was rare that more than 40% of the purchase price was allocated to Customer Relationships. Further, approximately 80% of Customer Relationship lives fell between 4-15 years with the longer-lived Customer Relationships representing transactions where a higher portion of the purchase price was allocated to Customer Relationships.

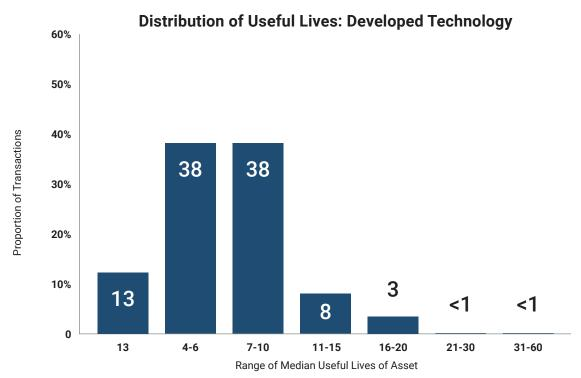




ankura (1) | DATA STUDY

As noted below, similar to Customer Relationships, over one-third of 2023 transactions allocated less than 10% of the purchase price to Developed Technology while approximately half of transactions allocated between 11% and 40% of the purchase price to Developed Technology. It was rare that more than 60% of the purchase price was allocated to Developed Technology. While useful lives ranged between 2 - 20 years, most fell between 4 - 10 years.

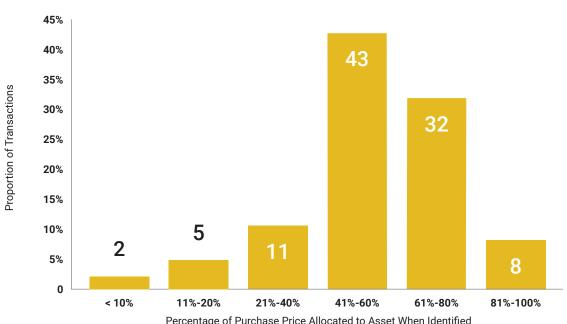




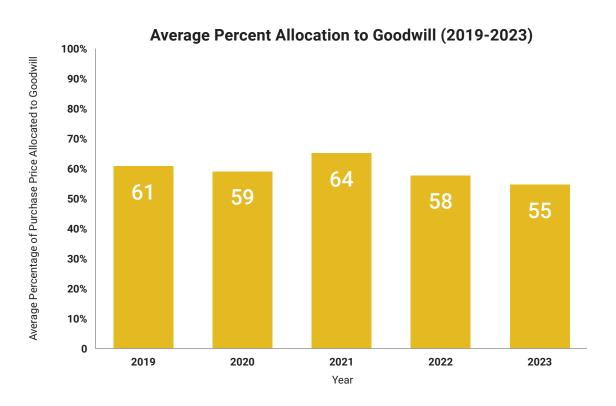


For 2023, 75% of the transactions analyzed allocated between 41% - 80% of the purchase price to Goodwill. Since 2019, the average allocation to Goodwill has ranged from 55% to 64% annually. For 2023, in addition to the 54 transactions analyzed, the charts below include an additional 9 transactions wherein the disclosures did not identify specific intangible assets other than goodwill.

Distribution of Allocations to Goodwill



Percentage of Purchase Price Allocated to Asset When Identified





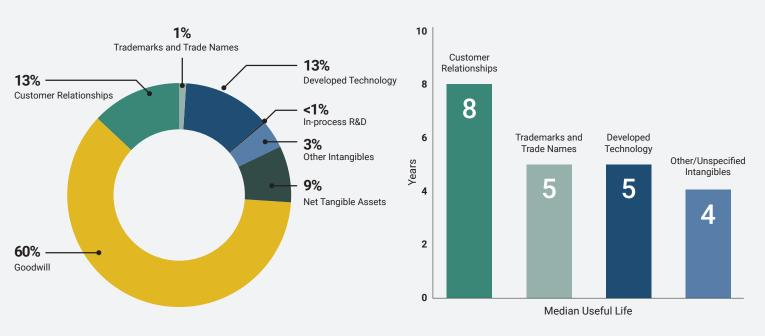
Ankura also analyzed 392 transactions during 2019 through 2023 and observed results similar to 2023. The average purchase price allocated to Goodwill was 60% and the average allocation to both Customer Relationships and Developed Technology was 13% and 13%, respectively. The median useful life for Customer Relationships, Trademarks and Trade Names, and Developed Technology over the period from 2019 to 2023 was 8 years, 5 years, and 5 years, respectively.

Total Industry Purchase Price Allocations (2019-2023):

Proportion of Total Purchase Price

Range of Useful Life of Intangible Assets (2019-2023):

Median Useful Lives of Intangible Assets



ABOUT ANKURA

Ankura Consulting Group, LLC is an independent global expert services and advisory firm that delivers end-to-end solutions to manage conflict, crisis, performance, risk, strategy, and transformation. Ankura has more than 2,000 professionals serving 3,000+ clients across 55 countries. Collaboration and experience drive our multidisciplinary approach to Protect, Create, and Recover Value™.

For more information, please visit: ankura.com

© 2024 Ankura Consulting Group, LLC ankura Consulting Group, LLC